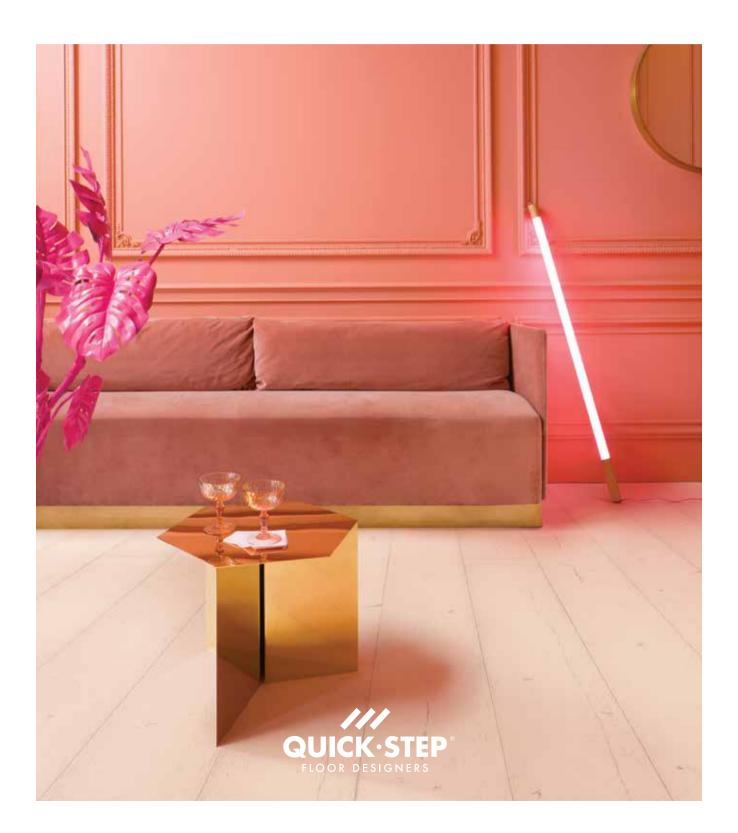


LAMINATE



Laminate: an innovative all-rounder

When Quick-Step launched in 1990, the brand immediately put laminate flooring on the map. While we have since expanded in wood and vinyl flooring, we have continued to improve our laminate category with even more life-like designs, structures and performance. In 2019, this process has lead us to our brand new Signature collection.

Enter the world of Quick-Step®

The history of Quick-Step is laden with tales of daring entrepreneurship and innovation. Thanks to that rich history, we're not only able to present you with some of the most beautiful flooring on the market, but the strongest as well. We pride ourselves on our dedication to beauty and elegance that is built to last.

"INNOVATION AND MODERNISATION ARE PART OF THE QUICK-STEP DNA. WE'RE ALWAYS LOOKING TO MAKE THINGS BETTER, MORE BEAUTIFUL AND MORE EFFICIENT."

BERNARD THIERS, CEO

We are confident that you'll find a Quick-Step floor to match your own unique vision, a floor that inspires you to get started on that renovation project, a floor that will help turn your house into the home you've always wanted – one plank at a time. And even more, you'll find a floor that will last a lifetime.

IF FINDING THE MOST ENDURING AND ELEGANT FLOOR IS YOUR GOAL, WE'RE HERE TO GUIDE YOU.

From 1960 to 2019



1990

Birth of the Quick-Step brand.

2001

Launch of matching, true-to-nature structures and the V-bevel.

1960

UNILIN is founded.

1997

Uniclic®, a revolutionary glueless click system is introduced.

2004

Quick-Step presents the patina technology: a white oiled surface treatment.



2005

Mohawk Industries Inc. (US) acquires the UNILIN Group.

2009

Scratch Guard technology increases scratch resistance up to 10 times (compared to regular laminate floors).

2019

A gamechanger in laminate: Signature. A collection marked by refinement.

Discover more on p. 10

2007

Quick-Step is the first to bring laminate into the bathroom.

2014

Introduction of Impressive (Ultra): water-resistant laminate. Structure and design are pressed into the bevel for a more realistic look.

Get inspired	9	Quick-Step's Signature collection: redefining the essence of beauty	10	
		Quick-Step's five trends to watch	16	
Discover	19	Bevels create rhythm	20	
		Resisting everything, even water	22	
		Choose your Laminate floor	24	

Col	ection

31

Signature	NEW	32
Majestic		34
Largo		36
Impressive/Impressive Ultra		38
Eligna		41
Elite		44
Classic		46
Сгео		50
Impressive Patterns	NEW	52
Arte		54
Exquisa		56

Installation

59	Easy installation	60
	Finish in style	62
	Worry-free maintenance	70
	Setting the stage for sustainability	72






Quick-Step's Signature collection: redefining the essence of beauty

"It's always been our goal to create the most beautiful laminate floors. Signature, our latest collection, is marked by unprecedented levels of refinement."

KATRIEN DE VLIEGER, DESIGN MANAGER & LAURENT MEERSSEMAN, R&D DIRECTOR AT QUICK-STEP



THE NEXT GENERATION OF LAMINATE FLOORING

Laurent: "Laminate flooring is part of Quick-Step's DNA. Since the very beginning, our goal has been to create laminate that offers all the advantages of synthetic flooring, but that is undistinguishable from real wood or stone in look and feel. With our new Signature collection, we took Laminate to the next level: we went further than ever before to get all the details right." Katrien: "In terms of design, our new Signature collection is inspired by nature and pure influences, with white and light colours dominating the palette. We were also inspired by the re-emergence of warm naturals and exotic colours from Africa and Latin America. The common thread present in all these floors is an eye for detail and a sense of craftsmanship."

Discover the interior trends gathered by the R&D team on p. 16-17

PERFECT IMPERFECTIONS... INSPIRED BY NATURE

Laurent: "Quick-Step is one of the few flooring brands worldwide with an in-house design team. Taking inspiration from architecture, art, fashion and real life, our expert designers embark on quests to obtain 'perfect originals': pieces of wood or stone that have the right look and feel to serve as a prototype for a flooring board. In some cases, these originals are treated in-house with patina or wax to obtain a specific look."

"Next, we comprehensively scan the original piece of wood, including the design and colour, as well as the complete structure with its cracks, knots and flowers. The result is a huge, virtual 3D model of each piece, which is then refined by the designers. By getting rid of details that are too conspicuous, they craft a perfectly balanced design."

"EACH DESIGN IS THE RESULT OF CAREFUL CRAFTSMANSHIP FOCUSED ON FINDING THE RIGHT BALANCE."

LAURENT MEERSSEMAN



Katrien De Vlieger, Design Manager & Laurent Meersseman, R&D Director at Quick-Step

Signature: a collection marked by refinement

A NEW STANDARD IN LAMINATE FLOORING

"The Signature collection reflects R&D's commitment to push the boundaries and set a new standard in laminate flooring. What sets Quick-Step apart from other flooring manufacturers is the close collaboration between the design and engineering teams: the first focuses on creating the most beautiful, timeless floors; the second brings the design to life. The new Quick-Step Signature range consists of 18 unique flooring designs marked by unprecedented levels of refinement. Let's take a closer look at a few highlights."





"WE WENT FURTHER THAN EVER BEFORE TO GET ALL THE DETAILS RIGHT"

LAURENT MEERSSEMAN

BRUSHED OAK: A SHOWPIECE OF STRUCTURE

Katrien: "Brushed oak fits in perfectly with different interior styles. This floor is based on a brushed European oak sprinkled with a few subtle cracks and knots. The subtle brushed effect really brings out the natural imperfections and gives each plank a soft, rustic character."

Laurent: "The brushed effect really highlights the oak's structure and makes the floor not only look but also feel like real wood. To accomplish this, we developed a new technology to create 64 different depths, on the surface as well as in the bevel – a feature that's unseen in laminate flooring. In addition, the way the light hits these variations in depths creates a subtle difference in gloss levels. The attention to detail is quite astounding and demanded our engineering team to go above and beyond what's possible."



ADD DEPTH TO YOUR INTERIOR

The astoundingly detailed structure consists of 64 different depths, on the surface as well as in the bevel. It makes the floor look and feel exactly like real wood.



CRACKED OAK NATURAL: A NEW TAKE ON THE 'RECLAIMED' LOOK

Katrien: "The originals of our Cracked oak design are planks we found in old train wagons. We sanded them until the wood beneath became visible. As a result, the surface is rather clean but with dark knots and cracks – like splits in the wood – that are very pronounced." Laurent: "Here, the challenge was to harmonise the smooth, sanded surface with the sharp edges of the cracks. The structure has to be pressed very precisely to obtain the exceptionally sharp edges along the cracks."



REALISTIC CRACKS

The realistic, sharp edges along the cracks are the result of an innovative and very precise pressing technology.

15

SOFT PATINA OAK: AN ADDED LAYER OF ZEN

Katrien: "Due to its versatility, oak remains as popular as ever. By treating the original planks with a robust patina, imperfections have been softened to create a romantic zen look."

Laurent: "Giving Soft patina oak its authentic, zen look wasn't easy. In fact, we had to completely redevelop our oil patina print technology to ensure that the white oil perfectly highlights the details of the décor and complements the structure of the plank. We had to test several different approaches before we ended up with the right one."

"The subtle and intended imperfections are where this floor really shines. If you look closely, you'll notice touches of matt finish, which give the floor a used look. In addition, the bevel looks distressed and splintered – just like a real wooden floor does."

Discover the complete Signature collection on p. 32-33





PERFECT PATINA EFFECT

The oil patina print technology ensures that the white oil perfectly complements the structure of the plank.

Quick-Step's five trends to watch

"To dream up new and authentic floors, we keep a close eye on the latest trends in architecture and design. Discover the most remarkable insights we've gathered."

KATRIEN DE VLIEGER, DESIGN MANAGER AT QUICK-STEP

PATTERNS

Patterns are making a clear comeback: on wallpaper, fabrics,... but also on your floor. A nostalgic herringbone pattern will turn any room into an eye-catcher. Impressive Patterns - Chevron oak medium - IPA4160





CONTRAST

Radiating warmth and softness, pastels are here to stay. Add some power with a contrasting colour, like black or combine them with a brighter variation of the same hue. It adds a subtle colour play and originality.

Signature - Painted oak black - SIG4755



WORLD TRAVELLER

The world is our playground – and our home reflects that notion. This interior is inspired by cultures from around the globe. Marked by warm colours and earthly hues of red, orange, terracotta, green plants and lots of textures. The influence of different journeys is felt throughout. Signature - Cracked oak natural - SIG4767

IMPERFECT ZEN

This trend is all about subtle rough structures and natural elements. Asymmetry, rawness, simplicity and natural imperfection of the materials create a pure and balanced whole. Go for a mix of untreated wood and other tactile materials in combination with a light colour palette. Signature - Patina oak grey - SIG4752





RUSTIC CHIC

Deep-grained wood, leather, metal and marble create a rustic chic atmosphere, not only in look, but also in feel. Marked by an unprecedented level of realism, the texture and structure of the floors breathe authenticity. The result is a space where luxurious, classical and rustic elements meet. Signature - Waxed oak brown - SIG4756



Majestic Largo



BEAUTY COMES IN MANY SIZES

Classic

Creo

Impressive Patterns

Exquisa

Bevels create rhythm

Each Laminate floor has its own story and unique look and feel. Quick-Step's design team carefully selects the structure, treatment, finishing and bevel to create the overall character. In this way, bevels determine the floor's rhythm and atmosphere.





GENUINE BEVEL The bevel fits the character of the floor perfectly. The colour, design and structure of the plank are visible throughout the bevel.





IMPRESSION BEVEL _____ An effect that gives you the impression of bevels and gives the floor the look of real planks.



MICRO BEVEL -----Fine, micro-bevelled edges clearly outline the planks.



Resisting everything, even water



Meet the latest generation of laminate floors. Floors that don't just look exceptionally stylish and natural, but that can also take the hustle and bustle of daily life. And above all, they also have a 100% waterproof surface.

DISCOVER OUR COMPLETE COLLECTION OF WATERPROOF SURFACE FLOORS ON P. 24-29





SPILLED A DRINK? DID THE KIDS PLAY WITH WATER?

Don't panic: the liquid won't be absorbed by the floor and you can mop it up immediately. Six of our Laminate collections – Signature, Majestic, Impressive (Ultra), Eligna, Classic and Impressive Patterns – are equipped with a water-repellent HydroSeal coating. Cleaning is easier than ever thanks to these floors' water-resistant properties. A completely sealed surface means that bacteria, dirt and even liquids don't stand a chance. They can simply be wiped off with a damp cloth, leaving a clean, hygienic surface. Thanks to these features, Laminate is the ideal floor for your kitchen and hallway. It also makes it the perfect choice for your bathroom. On top of that, Quick-Step offers a warranty of up to 25-years on your new Laminate floor, guaranteeing many years of worry-free pleasure in your home.

Learn more about the water-resistant properties of our floors on www.quick-step.com



Find everything you need for a water-resistant finish of your floor on p. 69





Thanks to its unique water-resistant properties, Quick-Step Laminate doesn't absorb any moisture. As a result, the bevel remains as smooth as ever, even after cleaning with large amounts of water.

Competitor's laminate

Quick-Step Laminate

Choose your Laminate floor

NEW

Signature

The most refined and water-resistant laminate floor. The unprecedented attention to detail makes your laminate indistinguishable from real wood.

Dimensions:

138 x 21.2 cm

Thickness:	
9 mm	
Pack:	
7 planks = 2.048 m²	
Bevels:	
4 genuine bevels 🕆	
Warranty:	
Domestic 25y / Comme	ercial 5y / Wet 10y
Class:	
32	
Installation:	Waterproof surface:
	SEAL



Majestic

The extra-large format, natural look and water-resistant technology make this floor a perfect choice to create a truly regal interior with a spacious appearance.

Dimensions: 205 x 24 cm

Thickness: 9.5 mm Pack: 6 planks = 2.952m² Bevels: 4 genuine bevels ^ Warranty: Domestic 25y / Commercial 5y / Wet 10y Class: 32 Installation: Waterproof surface: EXECUTE TECHNOLOGY



Largo

Dimensions:

205 x 20.5 cm

With their extraordinary length of more than two-metres, these planks exude class and quality. The micro bevel adds more depth to your interior.

Thickness:
9.5 mm
Pack:
6 planks = 2.522 m ²
Bevels:
4 micro bevels
Warranty:
Domestic 25y / Commercial 5y
Class:
32
Installation:



Impressive

A collection of medium-sized and water-resistant laminate floors that look and feel exceptionally natural.

Dimensions:

138 x 19 cm

Thickness:
8 mm
Pack:
7 planks = 1.835 m²
Bevels:
4 genuine bevels 🔨
Warranty:
Domestic 25y / Commercial 5y / Wet 10y
Class:

32





Impressive Ultra

Dimensions:

Besides the impressive natural look and waterresistant features, Impressive Ultra adds an extra layer of protection that will make your floor last even longer. Ideal for rooms under intensive use.

Thickness:	
12 mm	
Pack:	
5 planks = 1.311 m	2
Bevels:	
4 genuine bevels	\sim
Warranty:	
Domestic 25y / C	ommercial 10y / Wet 10y
Class:	
33	
Installation:	Waterproof surface:



Eligna

Dimensions:

Elegant, water-resistant floors with an excellent balance between length and width. The absence of bevels gives your interior a streamlined appearance.

 138 x 15.6 cm

 Thickness:

 8 mm

 Pack:

 8 planks = 1.722 m²

 Bevels:

 0

 Warranty:

 Domestic 25y / Commercial 5y / Wet 5y

 Class:

 32

 Installation:
 Waterproof surface:

 Warranty:

Elite

Dimensions:

Elegant planks with a subtle micro bevel to add more depth to your interior.

1	38 x 15.6 cm
Т	hickness:
ξ	3 mm
P	Pack:
ε	3 planks = 1.722 m²
E	Bevels:
4	I micro bevels —
\	Varranty:
0	Domestic 25y / Commercial 5y
(Class:
~	32
I	nstallation:



Classic

Water-resistant Classic floors offer a balanced combination of colours and styles, blended with a natural look and feel.

Dimensions:

120 x 19 cm

Thickness: 8 mm Pack: 7 planks = 1.596 m² Bevels: 0 or 4 impression bevels ____ Warranty: Domestic 25y / Commercial 5y / Wet 5y

Class:

32

Installation:

Waterproof surface:



Creo

The 7 mm standard-sized and bevel-less planks provide a streamlined appearance.

Dimensions:		
120 x 19 cm		
Thickness:		
7 mm		
Pack:		
8 planks = 1.8	324 m²	
Bevels:		
0		
Warranty:		
Domestic 20y	7	
Class:		
32		
Installation:		





NEW

Impressive Patterns

Give free rein to your imagination with these water-resistant patterns.

Dimensions:

120 x 39.6 cm

Thickness: **8 mm** Pack: **4 planks = 1.901 m²** Bevels:

2 or 4 genuine bevels 🔨

Warranty:

Domestic 25y / Commercial 5y / Wet 5y

Class:

32

Installation:

UNICLIC



Arte

Large laminate tiles with subtle V-grooves. Combine the durability of an original tile floor with the practical benefits of laminate.

Dimensions: **62.4 x 62.4 cm**



Thickness:

9.5 mm

Pack:

4 planks = 1.558 m²

Bevels:

4 micro bevels ~

Warranty:

Domestic 25y / Commercial 5y

Class:

32

Installation:

CLASS 32

For residential use. Normal, daily use in ordinary living spaces.

CLASS 33

For commercial use and high traffic residential use. Extra wear-resistant floors for areas with higher usage.

WARRANTY

For more information about the domestic, commercial or wet warranty of the floors go to www.quick-step.com

Exquisa

An innovative floor with a tactile surface structure. The boards can consists of different tiles.

Dimensions:

122.4 x 40.8 cm

Thickness:	
8 mm	
Pack:	
2 planks = 0.999 m ²	
Bevels:	
4 micro bevels 🔶 or 4 genuine bevels 🏹	
Warranty:	
Domestic 25y / Commercial 5y	
Class:	
32	
Installation:	

Let us guide you to the perfect floor

ENTER THE FLOOREXPLORER

With so many flooring options to choose from, making the right decision can be a challenge. With our online FloorExplorer we'll guide you to a selection of floors that match your personal needs and style in just a few steps. Give it a try!

www.quick-step.com







LAMINATE COLLECTION 2019

NEW Signature

SIZE 138 x 21.2 cm x 9 mm



The most refined and water-resistant laminate floor. The unprecedented attention to detail makes your laminate indistinguishable from real wood.

Read the complete story on p.10

4 GENUINE BEVELS ~~



SIG4753



SIG4757



SOFT PATINA OAK

SIG4748



BRUSHED OAK GREY

SIG4765



PATINA OAK GREY

SIG4752



SIG4754



BEIGE VARNISHED OAK

BRUSHED OAK BEIGE



BRUSHED OAK NATURAL



BRUSHED OAK WARM NATURAL

SIG4762

SIG4750

SIG4764





BRUSHED OAK BROWN

SIG4766



NATURAL VARNISHED OAK

SIG4749

CRACKED OAK NATURAL

SIG4767



PATINA OAK BROWN

SIG4751





CHIC WALNUT



SIG4760



WAXED OAK BROWN

SIG4756

SIG4755

PAINTED OAK BLACK

SIG4761

Please note: the printed designs only give an impression of the actual colour and nuances of the pattern. They are not fully representative of all the different nuances within the design. For a representative view of the surface structure and bevels of a floor, please ask your dealer for more advice.

Majestic

SIZE 205 x 24 cm x 9.5 mm



The extra-large format, natural look and water-resistant technology make this floor a perfect choice to create a truly regal interior with a spacious appearance.

4 GENUINE BEVELS ~







WOODLAND OAK BEIGE

MJ3545



WOODLAND OAK NATURAL

MJ3546

MJ3554



DESERT OAK WARM NATURAL

MJ3551

MJ3550



VALLEY OAK LIGHT BROWN

MJ3555



Find the floor that matches your personal needs and style with our FloorExplorer at www.quick-step.com



WOODLAND OAK LIGHT GREY



DESERT OAK BRUSHED GREY



WOODLAND OAK BROWN



DESERT OAK BRUSHED DARK BROWN

MJ3547

MJ3552

MJ3548

MJ

MJ3553

Largo

SIZE 205 x 20.5 cm x 9.5 mm

With their extraordinary length of more than two-metres, these planks exude class and quality. The micro bevel adds more depth to your interior.

4 MICRO BEVELS ----



LIGHT RUSTIC OAK



LONG ISLAND OAK LIGHT

LPU1660

LPU1507				
Subtle prints on this floor				

LPU1396



DOMINICANO OAK GREY

LPU1663



LPU1505



DOMINICANO OAK NATURAL

LPU1622



LONG ISLAND OAK NATURAL



CAMBRIDGE OAK NATURAL

WHITE VARNISHED OAK

LPU1662

LPU3985

LPU1661

LPU1283





NATURAL VARNISHED OAK

CAMBRIDGE OAK DARK

LPU 1284

LPU1664



GREY VINTAGE OAK

LPU3986



NATURAL VARNISHED MERBAU

LPU3988



Impressive Impressive Ultra

IMPRESSIVE 138 x 19 cm x 8 mm IMPRESSIVE ULTRA 138 x 19 cm x 12 mm



A collection of medium-sized and water-resistant laminate floors that look and feel exceptionally natural. Impressive Ultra adds an extra layer of protection that will make your floor last longer, even under intensive use.

4 GENUINE BEVELS 🕆









PATINA CLASSIC OAK LIGHT

IM3560

IMU3560





SOFT OAK LIGHT

SAW CUT OAK GREY

IM1854 IMU1854 IM1858 IMU1858



IMU3558

SOFT OAK GREY

IM3558



IMU1860

IM1860

SANDBLASTED OAK NATURAL

IM1853

IMU1853

LI	

IMU1847

CLASSIC OAK BEIGE

IM1847

WHITE VARNISHED OAK

IM3105



SOFT OAK MEDIUM

IM1856 IMU1856



SOFT OAK NATURAL

IM1855	IMU1855



NATURAL VARNISHED OAK

IMU3106



CLASSIC OAK NATURAL

SOFT OAK LIGHT BROWN

IMU3557 IM3557



SCRAPED OAK GREY BROWN

IM1850 IMU1850	

IM3106







IMU1849

IM1849





MERBAU

IMU3440

IM3440

IM3439 IMU3439

IM1862 IMU1862

BURNED PLANKS



Eligna

SIZE 138 x 15.6 cm x 8 mm



Elegant, water-resistant floors with an excellent balance between length and width. The absence of bevels gives your interior a streamlined appearance.

O BEVELS







ESTATE OAK LIGHT GREY

EL1300

EL3573

EL3990



ESTATE OAK WARM GREY



NEWCASTLE OAK GREY



EL3574

EL3840

EL3580



VENICE OAK BEIGE



LIGHT GREY VARNISHED OAK



WHITE VARNISHED OAK

```
EL3907
```

EL1304





VENICE OAK NATURAL



NATURAL VARNISHED OAK

EL896



EL1491





VINTAGE OAK NATURAL VARNISHED

EL995



OLD OAK MATT OILED

EL312



METALLIC CÉRUSÉ OAK GOLD

EL3466	
Metallic effect	



NEWCASTLE OAK BROWN

EL3582



OILED WALNUT

EL1043





VINTAGE OAK DARK VARNISHED

EL1001

MERBAU

EL996



NEWCASTLE OAK DARK

EL3581

Elite

Elegant planks with a subtle micro bevel to add more depth to your interior.

4 MICRO BEVELS ----





WORN LIGHT OAK



WHITE OAK LIGHT

UE1491

UE1304

UE1303



OLD WHITE OAK NATURAL



WHITE OAK MEDIUM



OLD WHITE OAK DARK

UE1496

UE1492

44



OLD OAK LIGHT GREY

UE1406



OLD OAK GREY

UE1388



Classic

SIZE 120 x 19 cm x 8 mm



Water-resistant Classic floors offer a balanced combination of colours and styles, blended with a natural look and feel.

O BEVELS







MIDSUMMER OAK

CL3443 • •





CL1050 • • •



WINDSOR OAK

CLM3184

CL3442

TEAK

China

India

- Southeast Asia
- Africa
- Middle East







LAPACHO

CL2259

CL1599

CL2127



WALNUT

CL3441

WALNUT, 3 STRIP

_		
	CL1791	1

4 IMPRESSION BEVELS ----





BLEACHED WHITE OAK



HAVANNA OAK NATURAL

CLM1655	



CLM1658

CLM1291





CLM1656



MIDNIGHT OAK NATURAL

CLM1487		•



MOONLIGHT OAK NATURAL

CLM1659



OLD OAK NATURAL

CLM1381



LIGHT GREY OILED OAK

CLM1294



- China
- India
- Southeast Asia
- Africa
- Middle East



CLM1488



OLD OAK GREY

CLM1382



CLM1383

Creo

SIZE 120 x 19 cm x 7 mm

The 7 mm standard-sized and bevel-less planks provide a streamlined appearance.

O BEVELS



CR3178

CHARLOTTE OAK BROWN

CR3177



VIRGINIA OAK NATURAL

CR3182



TENNESSEE OAK GREY

CR3181




TENNESSEE OAK LIGHT WOOD

CR3179



TENNESSEE OAK NATURAL

CR3180





LOUISIANA OAK NATURAL

VIRGINIA OAK BROWN

CR3176

CR3183

NEW Impressive Patterns

SIZE 120 x 39.6 cm x 8 mm



Give free rein to your imagination with these water-resistant patterns.



Impressive Patterns 53

PATTERN 1 2 GENUINE BEVELS ~~



CHEVRON OAK BEIGE



CHEVRON OAK MEDIUM



CHEVRON OAK NATURAL

```
IPA4159
```

IPA4160

IPA4161



CHEVRON OAK BROWN

IPA4162



CHEVRON OAK LIGHT GREY

IPA4158

PATTERN 2 4 GENUINE BEVELS ~~



ROYAL OAK NATURAL



ROYAL OAK DARK BROWN



IPA4141

IPA4142

IPA4145

Arte

SIZE 62.4 x 62.4 cm x 9.5 mm

Large laminate tiles with subtle V-grooves. Combine the durability of an original tile floor with the practical benefits of laminate.

4 MICRO BEVELS ----



MARBLE CARRARA

UF1400



LEATHER TILE LIGHT

UF1401



LEATHER TILE DARK

UF1402



POLISHED CONCRETE NATURAL

UF1246








UF1247

POLISHED CONCRETE DARK

UF1248

UF1155

VERSAILLES LIGHT



Exquisa

SIZE 122.4 x 40.8 cm x 8 mm

An innovative floor with a tactile surface structure. The boards can consist of different tiles.

4 MICRO BEVELS ----







SLATE DARK

EXQ1556

SIZE

EXQ1550

1 plank: 122.4 x 40.8 cm x 8 mm 1 tile: 40.8 x 40.8 cm x 8 mm

EXQ1552

Exquisa 57

4 MICRO BEVELS ----



CRAFTED TEXTILE

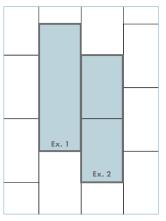
EXQ1557

Example 1



SLATE BLACK GALAXY

EXQ1551
Example 2



SIZE

Ex.1: 1 plank = 1 tile: 122.4 x 40.8 cm x 8 mm Ex.2: 1 plank = 2 tiles: 61.2 x 40.8 cm x 8 mm

4 GENUINE BEVELS ~~



EXQ1553



CERAMIC LIGHT

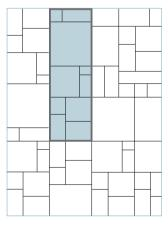
EXQ1554



CERAMIC DARK

EXQ1555





SIZE

1 plank: 122.4 x 40.8 cm x 8 mm 1 tile: multipattern



EVERYTHING YOU NEED FOR A PERFECT FLOORING EXPERIENCE

Easy installation

The perfect underlay

Choosing the right underlay is essential for the final look, quality and comfort of your new laminate floor. Moreover, Quick-Step's easy-to-install underlays are compatible with floor heating and provide:

- excellent acoustic and thermal insulation;
- a stable base for the Uniclic[®] and Uniclic[®] Multifit systems;
- protection from rising damp.

Find out which one of our five underlays is the best choice for your project.

Quick-Step[®] underlays



SILENT WALK Thickness: 2 mm

Roll: 7 m²

and the best efficiency with floor heating.



The ideal underlay for rooms with heavy traffic (living room, hallway, etc.). Offers optimal noise reduction

UNISOUND Thickness: 2 mm

Roll: 15 m²

Great all-round underlay for rooms with frequent traffic (living room, hallway, kitchen, etc.).



BASIC PLUS Thickness: 2 mm Roll: 15 m²/60 m²


Good all-round underlay for rooms with less traffic (attic, home office, etc.).



TRANSITSOUND Thickness: 2 mm

Ideal noise-reducing underlay for upper floor rooms and apartments.

Roll: 15 m²



THERMOLEVEL Thickness: 5 mm Box: 9 m²

Ideal for irregular subfloors. Provides additional insulation. Not compatible with floor heating.

Installation tools

NETAPE50



ADHESIVE TAPE

Roll: 50 m

Attach your underlay for a moisture-proof underlay installation.



INSTALLATION SET

Tapping block: to easily click planks together. Cramp iron: to click planks together in hard-to-reach places. Spacers: to provide an expansion joint (8 to 10 mm) between walls and floor.

INSTALLING THE RIGHT UNDERLAY HAS A MAJOR IMPACT ON THE FINAL LOOK, QUALITY AND ACOUSTICS OF YOUR FLOOR.

Finish in style

Why choose Quick-Step[®] skirtings and profiles?

PERFECTLY MATCHING COLOURS

Our skirtings and profiles perfectly match the colour of every floor.

SCRATCH-RESISTANT TOP LAYER

Quick-Step skirtings and profiles are scratch-resistant and protected against everyday wear and tear.

QUICK·STEP[®] WARRANTY

They come with the same warranty as the floors.

Skirtings



STANDARD SKIRTING 240 x 1.2 x 5.8 cm Installation method: One4All Glue or Clips

Adjustable in height (4 or 5.8 cm). Use the included plugs (per 6 pieces of skirting) to connect skirtings, and also at the corners. Plugs are also available separately (NEPLUG).



240 x 1.4 x 10 cm Installation method: One4All Glue or Track

Includes space to hide cables. Only for Largo floors.



PARQUET SKIRTING BOARD 240 x 1.4 x 7.7 cm Installation method: One4All Glue or Track

Includes space to hide cables. Use plugs (NEPLUG) to connect skirtings, also along the corners. To be ordered separately.



SCOTIA 240 x 1.7 x 1.7 cm Installation method: One4All Glue

63 Finish in style

Paintable skirtings

Paintable skirtings with Incizo® technology are easily cut to fit the desired height (thanks to the preapplied cuts). Once they are fitted, you can paint them or just leave white.







SHAPE 2

OVOLO PAINTABLE SKIRTING

240 x 1.6 x 16 cm Installation method: One4All Glue

Can be used in two shapes for more decorative freedom.

Adjustable in height (use the Incizo[®] knife): 5 heights possible between 2.5 cm and 13.4 cm.



SHAPE 1



SHAPE 2

OGEE PAINTABLE SKIRTING

240 x 1.6 x 16 cm Installation method: One4All Glue

Can be used in two shapes for more decorative freedom.

Adjustable in height (use the Incizo® knife): 4 heights possible between 2 cm and 14 cm.



COVER PAINTABLE SKIRTING

240 x 1.6 x 12.9 cm Installation method: One4All Glue

Adjustable in height: 4 heights possible between 6.8 cm and 12.9 cm.



WATER-RESISTANT PAINTABLE SKIRTING 200 x 1.2 x 5.8 cm Installation method: One4All Glue



PAINTABLE SKIRTING 240 x 1.4 x 4 cm Installation method: One4All Glue

Also available in a flexible version (QSFLEXSKR) to finish your entire space in the same style.



FLEXIBLE PAINTABLE SKIRTING 1.4 x 4 cm Installation method: Glue

Can be cut to the desired length.

Installation tools for skirtings



ONE4ALL GLUE

One tube glues 15 m of skirtings.



PLUGS 24 connections for inside and outside corners + 24 connections for straight stretches.

Only for standard and parquet skirtings.



TRACK $240\times0.8\times2.7~{\rm cm}$ Secure the track to the wall with screws or the One4All glue and click the skirtings in place.




CLIPS

1 pack: 50 clips

Place one clip every 0.5 m along the wall and click the skirtings to the clips. Not compatible with 12 mm floors.

MOISTURE-PROOF FINISHING TOOLS: USE OUR HYDROKIT AND PE FOAM FOR A 100% WATER-RESISTANT FINISH.

Discover more on p. 69



Finish your floor with our skirtings and ${\rm Incizo}^{\otimes}$ profile, available in perfectly matching colours.

Profiles

Incizo[®] profile: 1 profile, 5 applications

Quick-Step's Incizo® profile is a multifunctional finishing tool that can be used to finish your floor and stairs in matching colours. Simply cut the Incizo® basic profile to desired shape with the supplied Incizo® knife.

INCIZO[®] PROFILE

215 x 4.8 x 1.3 cm Contents: 1 Incizo® profile, 1 Incizo® knife, 1 plastic rail.



Connect two floors of different heights.





APPLICATION 2

Connect two floors of the same height.





APPLICATION 3

Finish your floor along walls or windows.





APPLICATION 4

Create a nice transition between your Laminate floor and other flooring types.





APPLICATION 5

The Incizo® profile also allows you to finish your stairs in the flooring design of your choice. For this application you need the Incizo® profile and an aluminium sub-profile.



INCIZO[®] ALUMINIUM SUB-PROFILE FOR STAIRS

215 x 7.1 x 2.0 cm



Metal profiles



METAL INCIZO[®] PROFILE

270 x 4.74 x 1.14 cm

Contents: 1 Incizo® profile, 1 handle, 1 plastic rail. Silver profile also available in size 93 cm x 4.74 cm x 1.14 cm. Not compatible with 12 mm floors.



MULTIFUNCTIONAL PROFILE

186 x 4.7 x 1 cm

To bridge height differences up to 12.3 mm.

Finishing tools

QSKIT(-)



KIT 310 ml

Fill up the space between skirtings and floor. Available in matching colours. Average usage: 1 tube per 30 m² room.



PIPE COVERS

2 pcs/pack

Properly finish pipes and heating elements. Available in inside diameter size 15 mm and 22 mm.



DOORMAT Frame: 79 x 47.8 cm Doormat: 74.6 x 43.4 x 0.9 cm An elegant way to prevent dust and dirt from entering.

Tools for a completely water-resistant finish



Use our Hydrokit and PE foam for a 100% water-resistant finish and get an additional 10-year warranty on residential installation in damp spaces. Compatible with Signature, Majestic, Impressive (Ultra), Eligna, Classic and Impressive Patterns.





HYDROKIT

310 ml

Transparent silicone for an invisible and water-resistant skirting and profile finish. Average use: 15m/tube.



PE FOAM

20 times 1 m x 10 mm

Fill up expansion joints with this waterproof solution for skirtings and profiles. To be used in combination with the Hydrokit.

Worry-free maintenance

EASY MAINTENANCE FOR MAXIMUM VALUE

Quick-Step cleaning products are specifically developed for our floors. They cleanse the surface thoroughly and safeguard its original appearance to maximise that 'new floor' experience. For detailed maintenance instructions, visit www.quick-step.com

Maintenance

QSCLEANING2500



CLEANING PRODUCT 2.5 L Average usage: 37 cleaning sessions.



CLEANING PRODUCT 1L Average usage: 15 cleaning sessions.



CLEANING KIT

Mop holder with water tank and handy lever to easily moisten and mop your floor. Also includes a cleanable microfibre mop and one-litre of Quick-Step cleaning product.



CLEANABLE MICROFIBRE MOP



REPAIR KIT

Easily repair light damage in the original colour. It assures that your floor is protected again. Find detailed instructions at www.quick-step.com



Setting the stage for sustainability

Everyday, UNILIN – the company behind Quick-Step – pushes the boundaries of what it means to be a flooring brand. Apart from making our floors as beautiful and enduring as possible, we also strive to make them as sustainable as possible, and to minimise our ecological impact in every way we can. Just like you, we are convinced that a world of beauty is a world where we respect and treasure our natural resources.

"Sustainability has become indispensable for doing business. That's why we strive to make our floors as sustainable as possible."

TINO MULLE, CHIEF SUSTAINABILITY OFFICER AT UNILIN

This means we're not just mindful of how we source our raw materials, but also how we provide energy for production. In many UNILIN factories, end-of-life wood waste is the primary energy source.

NO TREES WERE HARMED IN THIS PRODUCTION PROCESS

Did you know our laminate floors are entirely made from residues of the forestry and wood industry? By using leftover materials to create a new product, we actively lower the amount of carbon dioxide that's released into the atmosphere. In fact, no tree is felled to create your new dream floor.

All our Laminate floors are also Ecolabel stamped. This means they adhere to the most stringent EU rules for indoor air quality, raw materials quality and sourcing, and workers health & safety.



THE CREDENTIALS OF OUR FLOORING

To provide you with maximum value, Quick-Step Laminate floors adhere to the most stringent quality and sustainability labels.



EU ECOLABEL

A label of environmental excellence awarded to products and services meeting high environmental standards throughout their lifecycle: from raw material extraction to production, distribution, use in your home and disposal at end-of-life.



M 1

Α+

The lowest possible emission class, indicating that our floors don't emit any toxic substances and thus require no extra ventilation. It also means our products are odour-free.



Best accreditation for indoor air quality.



NORDIC ECOLABEL

The official sustainability ecolabel for the Nordic countries.



FLOORSCORE EU

SCS certification program that demonstrates the floor's conformity with the requirements for low-emission products.



PEFC

An internationally recognised label that ensures that the wood we use in our flooring comes from sustainable managed forests.



EPD AVAILALBLE

An independently verified and registered document that communicates transparent and comparable information about the lifecycle environmental impact of products.



A MEMBER OF THE EPLF

European Producers of Laminate Flooring.



LEED

Globally applied building classification programme for low-emission products.



SINGAPORE GREENLABEL

A seal of endorsement on environmentally-friendly claims to prevent the abuse of green-washing.

Your Quick • Step® point of sale



Quick • Step® is a quality product produced by UNILIN bvba – division Flooring, Ooigemstraat 3, B-8710 Wielsbeke, Belgium, Europe. Product images may differ from actual product. The availability of products, or the products themselves, may change at any time without notice. Content © 2019-2020 by UNILIN bvba – division Flooring. All rights reserved. The contents of this brochure may not be reproduced in whole or in part without prior written permission from the publisher. 019 115 01 - Z4B - EN. Coverphoto: SIG4754

FOLLOW US ON



www.youtube.com/quickstepfloor

www.pinterest.com/quickstepfloor

💟 @QuickStepFloor